

E M U L A T E

The path to this collection has been years in the making. In that time, our color experts at the Sherwin-Williams DesignHouse studied design trends, nature and countless products across markets. While observing the evolution of wood, metal and stone we realized an opportunity to create something that would simultaneously stand out and fit in.

Some of our prints are entirely new.
Others are a fresh take on a classic look.
Each has been developed with authentic materials in mind, while working with a rotogravure printing process to create an iconic collection that will pass the test of time.

Enjoy, Sherwin-Williams Coil Coatings









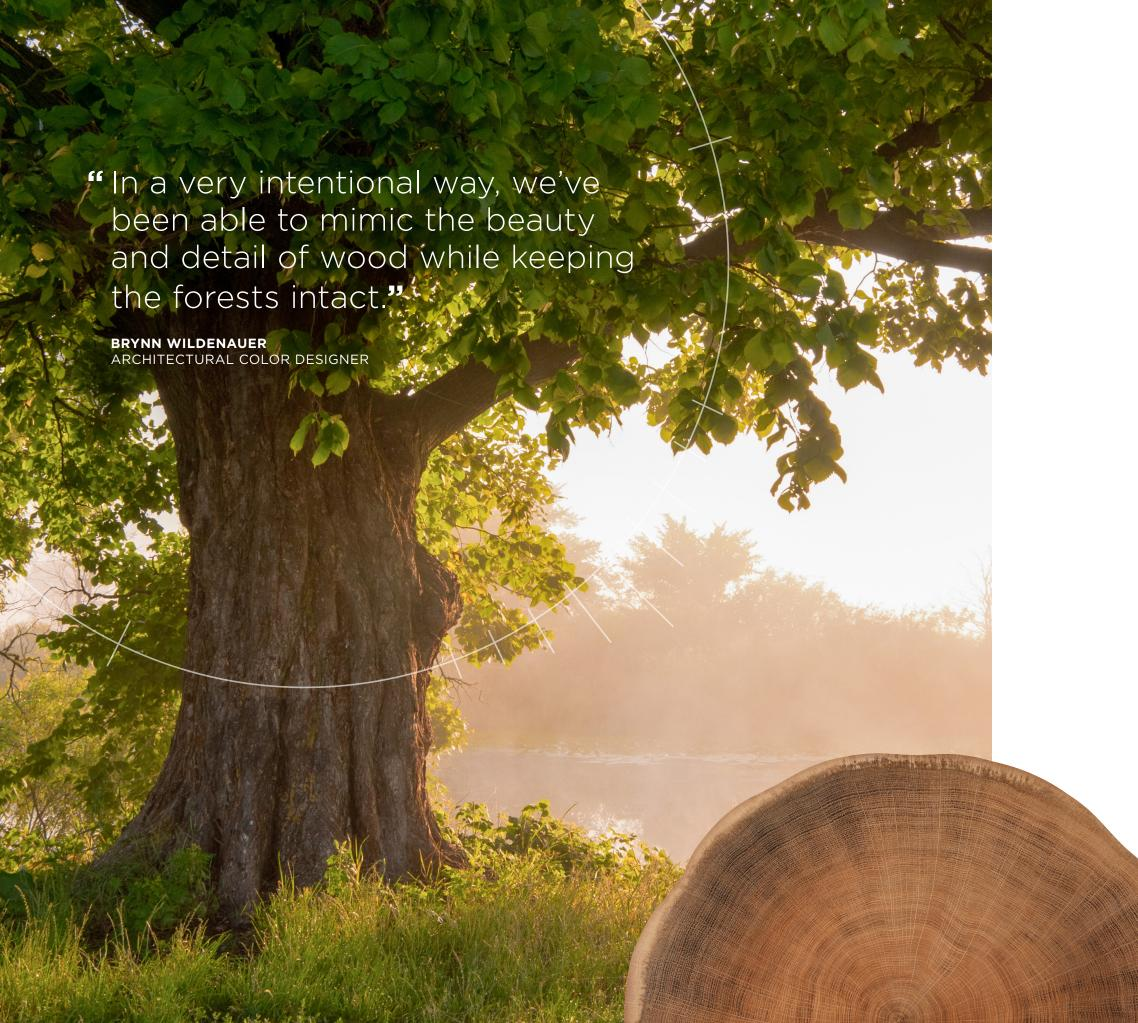




THE NEW NATURAL

Introducing Emulate $^{\text{\tiny TM}}$ — a collection of printed metal coatings for product and design professionals. With these curated coatings, our color experts have replicated and even enhanced the look of natural building materials like wood, stone and weathered metals.

By utilizing a rotogravure printing process, our coatings can apply the desired looks of nature to metal building exteriors in a vast offering of colorways. Through these prints, Sherwin-Williams is providing innovative solutions to help architects, product manufacturers and designers complete their vision in a new way.




BRINGING NATURE TO LIFE


Our collection of wood-inspired patterns embrace the honest and revered elements of wood while bringing a contemporary feel to a variety of structures.

An adaptation of both traditional and modern styles, these colorways showcase intelligent biomimicry design options for any project.

Bridging conventional comforts with a modern feel, we developed a fresh take on the timelessness of oak.

From raw to sophisticated, each colorway offers its own variation in style to complement your vision.













EBONY

At the crossroads of natural charm and Midcentury style, you'll find our Walnut prints. Crafted for commercial or residential projects, our three colorways are designed to accentuate and bring depth to the heart of your design.














BURL

An unexpected finish in coil coatings, Burl is designed to connect human experiences with remote environments. Featuring fascinating growth patterns inherent to natural burl, this collection completes any concept with its natural characteristics.











Sherwin-Williams Coil Coatings architectural metal prints not only add beauty to any project — they do so without stripping finite resources from the earth. Curated with care, and to last, the Emulate collection is part of our environmental commitment to the future.

BARNBOARD

Inspired by the growing desire for updated rural living spaces,
these modernized rustic prints are designed to fit in anywhere. With two
distinct colorways, Barnboard offers a timely alternative that's true
to the nostalgic look of barn wood.













Before these prints were made, we studied the material and explored designs — every grain, all the knots and wormholes.

Barnboard was created to be weathered and textured through a unique printing process that delivers maximum authenticity.

OUR VISION OF STRENGTH

The Emulate Stone collection takes
a beautiful and unconventional approach
to one of nature's most durable elements.

With unexpected colorways, metallic subtleties and timeless prints, our color experts have created a luxurious aesthetic designed to elevate any façade or interior space.

MARBLE

No other stone goes beyond the traditional look and feel of a classic building material like Marble. With a delicate mica sheen and unexpected effects, our Marble patterns stand beautifully on their own or paired with other materials.


















TRAVERTINE

Like its natural origin, our Travertine prints capture time through low-contrast colors, displaying compressed layers of stone and aging.

Designed to showcase natural imperfections, our colorways offer a strong, timeless solution.
















CONCRETE

Durable. Subtle. Rough. Without the weight or maintenance.

Inspired by the resurgence of the Brutalist movement, our introduction of Concrete acts as a support to other finishes, creating an opportunity for them to shine.














Driven by curiosity, our team of color experts engaged in months of research, analysis and trend dissection so that we could not only mimic timeless prints but create new ones — like Concrete.

TERRAZZO


Reimagined to inspire, our Terrazzo colorways infuse cool and warm tones for a fresh approach to a familiar material.

With an updated take on applications, this traditional composition adds sustainability to any design.











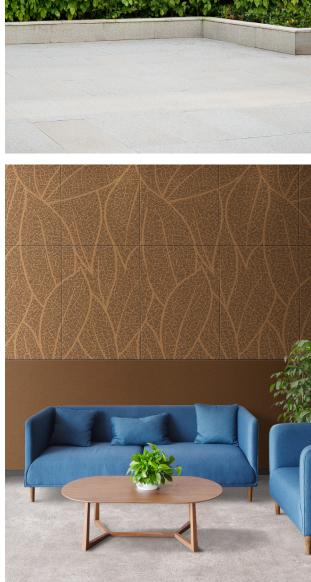
For thousands of years, Terrazzo was used as flooring.

While respecting convention, we took a different approach
to this aesthetic and asked, "What if...?" In this instance, the answer
is a reimagined vision for Terrazzo on walls and ceilings.

Combining perforated styles, metal tones and a natural veining pattern, Leaf effortlessly recreates an organic plant structure. This lively, fresh print feels new, and yet familiar.















WEATHERED

This workhorse of metals borrows its tones from desert climates in the south and iron ranges in the north. Our Weathered prints make a modern statement while paying homage to a respected aesthetic.

















BURNISHED

Drawing from cast bronze roots, Burnished finishes bring a raw metal and industrial influence to any setting. Our aged colorways provide a unique offering to our Metal collection.







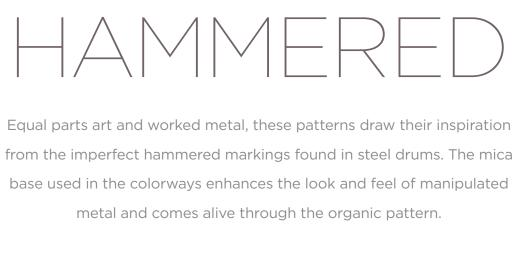








In order to accomplish Burnished, we had to reverse engineer the design process. We took the time to understand how the final product was made and chose to delicately apply every detail. The final presentation showcases an outcome that is lively and never stale.

from the imperfect hammered markings found in steel drums. The mica base used in the colorways enhances the look and feel of manipulated













To achieve an added dimension of visual depth and texture to these finishes, we incorporated the metallic characteristics of mica. Once the design was finalized, the rotogravure printing process helped accomplish the distinguished Hammered appearance of this metal.



TECHNOLOGY ON DISPLAY

Backed by decades of expertise, we've built a reputation as an innovative leader, and a great partner, in the world of metal coatings performance. Driven by our obsession with what's next, we deliver the broadest coating offering in varying technologies to help bring your vision to life — no matter the application.

Sherwin-Williams sales representatives will work closely with your team and coil coaters to select a product technology solution that meets your product and project needs.

* All coating layers are based on a one-coat ink system. An additional coat will be added for a two ink pattern. Building applications are simulated and actual colors may vary. Contact your Sherwin-Williams sales rep or visit coil.sherwin.com/emulate for more information.

F L U R O P O N® PVDF

These coatings meet the most rigorous specifications in the industry to provide superior weathering protection and lasting beauty on architectural, commercial and residential buildings.

APPLICATIONS: Roof Panels, Wall Panels and Building Accessories.

MEETS AAMA 2605 REQUIREMENTS AVAILABLE IN 3- AND 4-COAT*



$W E A T H E R X L^{TM}$ SMF

A carbon-silicone bond is one of the strongest in nature, making WeatherXL products incredibly durable in tough conditions. Their resistance to chalking, fading and scratching cannot be beat for an SMP.

APPLICATIONS: Wall Panels and Building Accessories.

MEETS AAMA 2604 REQUIREMENTS AVAILABLE IN 4-COAT*





With elite flexibility and hardness capabilities, this coating can be tailored with a combination of properties. PolyPREMIER is an excellent multipurpose coating for a wide range of uses.

APPLICATIONS: Entry Doors, Pool Liner and Building Accessories.

MEETS AAMA 2603 REQUIREMENTS AVAILABLE IN 3-COAT*







W O O D

OAK



WHEAT 858M154



BRIARSMOKE 858M155



EBONY 858M156



TRUFFLE 858M157

BURL



ECRU 858M158

WALNUT



COGNAC 858M151



BLEACHED 858M152



ESPRESSO 858M153



BARNBOARD

RUSTIC** 858M159

CONCRETE



WELL-WORN** 858M160

STONE


MARBLE



CARRARA 858M131



JADE 858M132



GOLDEN NOIR* 858M133



AGGREGATE 858M139

TERRAZZO



PUMICE 858M140


TRAVERTINE



RED ROCK** 858M138



STORM CLOUD** 858M136



SANDSTONE** 858M137



858M134



PEBBLE GRAY


TERRA TAN 858M135

M E T A L


LEAF



AUTUMN* 858M146



FERN 858M147



FOLIAGE* 858M148



BURNISHED

BRONZE 858M141



SLATE 858M142

WEATHERED



AUBURN RUST 858M143



858M144



PATINA COPPER* BLACKENED STEEL* IRON ORE 858M145



HAMMERED

858M149



FORGED COPPER* 858M150

DESIGN CUSTOMIZATION

Emulate opens up unlimited possibilities by using a solid base coat and layers of ink that can be created with unique patterns and rich multi-layer effects.

ORDER SAMPLE

Please visit coil.sherwin.com/emulate to order the full collection of samples or individual samples of your favorite patterns and colorways.

888-306-2645

coilhelp@sherwin.com

coil.sherwin.com/emulate

** This pattern uses two ink layers to create this colorway.

Patterns shown at 30% scale.

^{*} Uses mica/metallic effects in the basecoat.